





### 108 Cells

**TOPCON Mono-crystalline** Multi-busbar

420-435W

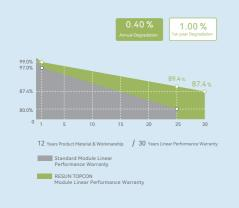
Power output

22.28%

The Highest Efficiency

0~+5W

**Tolerance** 



LINEAR PERFORMANCE WARRANTY

# **RS8V-M TOPCON**

RS8V-M TOPCON series is produced with high efficiency multi-busbar cells, which can reduce the module internal power loss to improve its conversion efficiency, as well as lower the failure risk caused by cracks and broken busbar to enhance the module reliability. Combined with half-cell technology, the module is highly resistant to hot-spot crisis caused by shadow effect.



#### **High Reliability**

Multi-busbar technology can effectively reduce the reliability risk caused by cells cracks and broken busbar.



#### **Anti-PID Resistance**

Prominent anti PIO performance reduces the power degradation, leading to higher energy yield and lower LCOE.



#### **Durability Against Extreme Conditions**

Certified to resist high salt mist and ammonia conditions.



#### **High Efficiency**

Multi-busbar technology can reduce the module internal power loss to improve the module conversion efficiency significantly.



#### **Low-Light Performance**

With high transmittance and anti-reflective 3.2mm tempered glass, the module has stronger performance under low light circumstances.



#### **High Mechanical Strength**

Certified to withstand: high wind load(2400Pa) and snow load(5400Pa).

## Full range of products and certification systems

ISO 9001 TUV PID-FREE CE IEC61215/61730/61701/62716


















# **RS8V-M TOPCON**

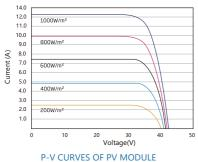


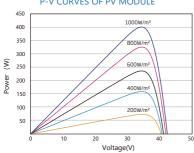
GLOBAL PROFESSIONAL PV PRODUCTS INTEGRATED SOLUTIONS SUPPLIER

#### Dimension of PV Modules Unit: mm



#### I-V CURVES OF PV MODULE





ELECTRICAL DATA(STC)				
Rated Power in Watts-Pmax(Wp)	420W	425W	430W	435W
Open Circuit Voltage-Voc(V)	38.00	38.20	38.40	38.60
Short Circuit Current-Isc(A)	14.07	14.16	14.24	14.31
Maximum Power Voltage-Vmp(V)	31.80	32.01	32.20	32.40
Maximum Power Current-Imp(A)	13.21	13.28	13.36	13.43
Module Efficiency (%)	21.51%	21.76%	22.02%	22.28%

STC: Irradiance 1000 W/m², Cell Temperature 25°C, Air Mass AM1.5 according to EN 60904-3.

ELECTRICAL DATA(NOCT)				
Maximum Power-Pmax (Wp)	318W	322W	326W	330W
Open Circuit Voltage-Voc (V)	35.80	35.98	36.17	36.36
Short Circuit Current-Isc (A)	11.34	11.41	11.48	11.53
Maximum Power Voltage-Vmp(V)	30.10	30.33	30.50	30.73
Maximum Power Current-Imp(A)	10.57	10.62	10.69	10.74

NOCT: Irradiance at 800 W/m², Ambient Temperature 20°C, Wind Speed 1 m/s.

MECHANICAL DATA	
Solar cells	Mono-crystalline 182*91mm,16 Bus bars
Cell configuration	108cells(6*18)
Module dimensions	1722*1134*30/35mm
Weight	21.5kg/22kg
Front Cover	3.2mm Tempered Glass
J-BOX	IP68
Cable	4mm <sup>2</sup> (IEC)/12AWG(UL), 300mm/400mm
Connectors	MC4 or MC4 Comparable
Standard Packaging	36/31pcs/pallet

TEMPERATURE & MAXIMUM RATINGS			
Nominal Operating Cell Temperature (NOCT)	45°C±2°C		
Temperature Coefficient of Voc	-0.25%/°C		
Temperature Coefficient of Isc	0.045%/℃		
Temperature Coefficient of Pmax	-0.30%/°C		
Operational Temperature	- 40~+85°C		
Maximum System Voltage	1500V(IEC)/1500V		
Max Series Fuse Rating	25A		
Limiting Reverse Current	25A		

PACKAGING CONFIGURATION		
	40HQ	
Number of modules per container	936/806pcs	
Package	36/31pcs/pallet	
Package Number	26pallets	
Package Weight	804/712kg/pallet	
Package Dimension	1750*1130*1270mm/pallet	

A: No: 30 Yongshun Road, Zhulin Town, Jintan District, Changzhou, Jiangsu Province, China